# LVM / NVM / WVM Series

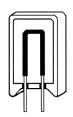
Ceramic Housed Vertical Mount Resistor

## Stackpole Electronics, Inc.

Resistive Product Solutions

### Features:

- Flameproof inorganic construction
- High temperature potting compound
- LVM Low resistance wire or ribbon element
- NVM Non-inductively Ayrton Perry winding
- WVM Precision wirewound element
- 100% RoHS compliant and lead free without exemption
- Halogen free
- **REACH** compliant



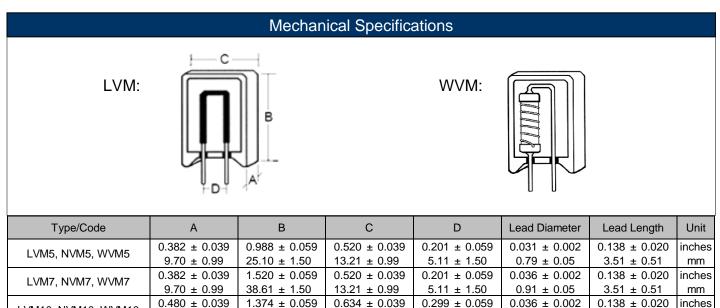
| Electrical Specifications |                  |                       |                                             |                                        |             |             |     |
|---------------------------|------------------|-----------------------|---------------------------------------------|----------------------------------------|-------------|-------------|-----|
| Type / Code               | Power Rating (W) | Ng Voltage Rating (V) | TCR (ppm/°C)                                | Ohmic Range ( $\Omega$ ) and Tolerance |             |             |     |
|                           | @ 70°C           |                       |                                             | 0.5%                                   | 1%          | 5%          | 10% |
| LVM5                      | 5                | √P*R                  | ± 50 ppm to ± 400 ppm<br>depending on value | -                                      | 0.01 - 0.1  |             |     |
| LVM7                      | 7                |                       |                                             | -                                      | 0.02 - 0.15 |             |     |
| LVM10                     | 10               |                       |                                             | -                                      |             | 0.02 - 0.15 |     |
| NVM5                      | 5                | 350                   | < 1 Ω = ± 90 ppm                            |                                        | -           | 0.1 - 2.4 K | -   |
| NVM7                      | 7                | 500                   | 1 $\Omega$ to 10 $\Omega$ = ± 50 ppm        |                                        | -           | 0.1 - 3.9 K | -   |
| NVM10                     | 10               | 700                   | > 10 Ω = ± 20 ppm                           |                                        | -           | 0.1 - 3.9 K | -   |
| WVM5                      | 5                | 350                   | < 1 Ω = ± 90 ppm                            | 0.1 - 5 K                              |             | -           |     |
| WVM7                      | 7                | 500                   | 1 Ω to 10 Ω = ± 50 ppm                      | 0.1 - 8 K                              |             | -           |     |
| WVM10                     | 10               | 700                   | > 10 Ω = ± 20 ppm                           |                                        | 0.1 - 8 K   |             | -   |

Maximum Working Voltage is limited by  $\sqrt{P^*R}$  unless specified otherwise.

 $12.19 \pm 0.99$ 

34.90 ± 1.50

**Resistance Temperature Coefficient Standard** 



| Performance Characteristics                |             |  |  |  |
|--------------------------------------------|-------------|--|--|--|
| Test                                       | Test Result |  |  |  |
| Moisture Resistance                        | ± 5%        |  |  |  |
| Thermal Shock                              | ± 2%        |  |  |  |
| Load Life @ 70°C - 1000 hours              | ± 5%        |  |  |  |
| Resistance to Soldering Heat               | ± 2%        |  |  |  |
| Short Time Overload - 5 X Pn for 5 seconds | ± 2%        |  |  |  |
| Dielectric Withstanding Voltage            | ± 2%        |  |  |  |

 $16.10 \pm 0.99$ 

7.59 ± 1.50

 $0.91 \pm 0.05$ 

Operating temperature range is -55°C to +275°C

LVM10. NVM10. WVM10

 $3.51 \pm 0.51$ 

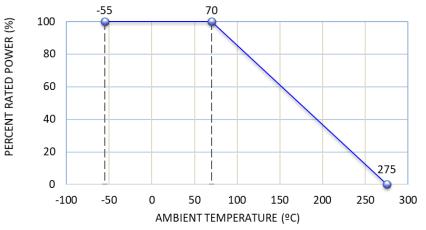
inches

mm

**Ceramic Housed Vertical Mount Resistor** 

**Resistive Product Solutions** 

Power Derating Curve:



## **Recommended Solder Profile**

This information is intended as a reference for solder profiles for Stackpole resistive components. These profiles should be compatible with most soldering processes. These are only recommendations. Actual numbers will depend on board density, geometry, packages used, etc., especially those cells labeled with "\*".

### 100% Matte Tin / RoHS Compliant Terminations

Soldering iron recommended temperatures: 330°C to 350°C with minimum duration. Maximum number of reflow cycles: 3.

| Wave Soldering     |                     |            |            |  |  |  |
|--------------------|---------------------|------------|------------|--|--|--|
| Description        | Maximum Recommended |            | Minimum    |  |  |  |
| Preheat Time       | 80 seconds          | 70 seconds | 60 seconds |  |  |  |
| Temperature Diff.  | 140°C               | 120°C      | 100°C      |  |  |  |
| Solder Temp.       | 260°C               | 250°C      | 240°C      |  |  |  |
| Dwell Time at Max. | 10 seconds          | 5 seconds  | *          |  |  |  |
| Ramp DN (°C/sec)   | N/A                 | N/A        | N/A        |  |  |  |

Temperature Diff. = Defference between final preheat stage and soldering stage.

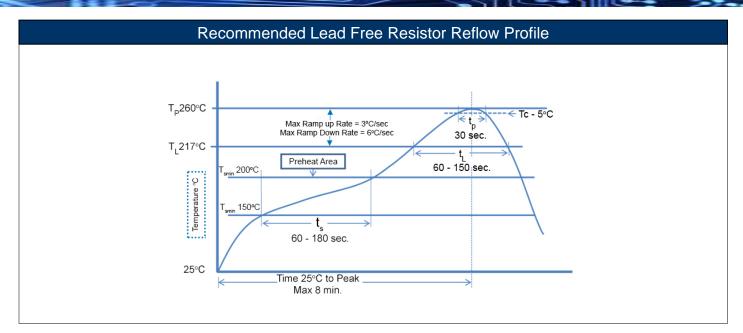
| Convection IR Reflow |                     |            |            |  |  |
|----------------------|---------------------|------------|------------|--|--|
| Description          | Maximum Recommended |            | Minimum    |  |  |
| Ramp Up (°C/sec)     | 3°C/sec             | 2°C/sec    | *          |  |  |
| Dwell Time > 217°C   | 150 seconds         | 90 seconds | 60 seconds |  |  |
| Solder Temp.         | 260°C               | 245°C      | *          |  |  |
| Dwell Time at Max.   | 30 seconds          | 15 seconds | 10 seconds |  |  |
| Ramp DN (°C/sec)     | 6°C/sec             | 3°C/sec    | *          |  |  |

LVM / NVM / WVM Series

## Stackpole Electronics, Inc.

**Resistive Product Solutions** 

Ceramic Housed Vertical Mount Resistor



### **RoHS** Compliance

Stackpole Electronics has joined the worldwide effort to reduce the amount of lead in electronic components and to meet the various regulatory requirements now prevalent, such as the European Union's directive regarding "Restrictions on Hazardous Substances" (RoHS 3). As part of this ongoing program, we periodically update this document with the status regarding the availability of our compliant components. All our standard part numbers are compliant to EU Directive 2011/65/EU of the European Parliament as amended by Directive (EU) 2015/863/EU as regards the list of restricted substances.

|                               | RoHS Compliance Status                                                       |                                  |                                         |                                      |                                                          |                                                |  |  |
|-------------------------------|------------------------------------------------------------------------------|----------------------------------|-----------------------------------------|--------------------------------------|----------------------------------------------------------|------------------------------------------------|--|--|
| Standard<br>Product<br>Series | Description                                                                  | Package /<br>Termination<br>Type | Standard<br>Series<br>RoHS<br>Compliant | Lead-Free Termination<br>Composition | Lead-Free<br>Mfg. Effective Date<br>(Std Product Series) | Lead-Free<br>Effective Date<br>Code<br>(YY/WW) |  |  |
| LVM                           | Ceramic Housed Vertical Mount<br>Low Resistance Resistor<br>(Ribbon Element) | Radial                           | YES                                     | 100% Matte SN                        | Jan-06                                                   | 06/01                                          |  |  |
| NVM                           | Ceramic Housed Vertical Mount Wirewound<br>Resistor (Standard WW)            | Radial                           | YES                                     | 100% Matte Sn                        | Always                                                   | Always                                         |  |  |
| WVM                           | Ceramic Housed Vertical Mount<br>Wirewound Resistor<br>(Precision Wirewound) | Radial                           | YES                                     | 100% Matte Sn                        | Jan-06                                                   | 06/01                                          |  |  |

### "Conflict Metals" Commitment

We at Stackpole Electronics, Inc. are joined with our industry in opposing the use of metals mined in the "conflict region" of the eastern Democratic Republic of the Congo (DRC) in our products. Recognizing that the supply chain for metals used in the electronics industry is very complex, we work closely with our own suppliers to verify to the extent possible that the materials and products we supply do not contain metals sourced from this conflict region. As such, we are in compliance with the requirements of Dodd-Frank Act regarding Conflict Minerals.

**Resistive Product Solutions** 

#### Compliance to "REACH"

We certify that all passive components supplied by Stackpole Electronics, Inc. are SVHC (Substances of Very High Concern) free and compliant with the requirements of EU Directive 1907/2006/EC, "The Registration, Evaluation, Authorization and Restriction of Chemicals", otherwise referred to as REACH. Contact us for complete list of REACH Substance Candidate List.

#### **Environmental Policy**

It is the policy of Stackpole Electronics, Inc. (SEI) to protect the environment in all localities in which we operate. We continually strive to improve our effect on the environment. We observe all applicable laws and regulations regarding the protection of our environment and all requests related to the environment to which we have agreed. We are committed to the prevention of all forms of pollution.

